# S2255RT ROUGH TERRAIN SCISSOR LIFT



- Diesel-powered rough terrain scissor lift
- Large roll-out deck extension
- Automatic self-levelling stabilisers
- Powerful 4x4drive
- Ideal for construction applications in constricted areas



### **ROUGH TERRAIN SCISSOR LIFT**

#### DIVENSIONS S22557T 85m Max. working height 65m Max. platform height (A) Patform size 273m x 1.4m Deck extension length 1.2m Overall width (B) 1.45m Overall length (C) 33m 2 35m Stowed height (D) Ground clearance 260mm Guardrail height 1.1m Toeboard height 150mm

PERFORVANCE	
Patform capacity (SVVL)	420kg
Max. wind speed	12.5m./s
Max. drive speed (stowed)	5.2km./h
Max. drive speed (elevated)	0.66km./h
Gradeability	35%
Wheelbase	2m
Inside turning radius	2.5m
Outside turning radius	4.75m
Exit.éntry angle	20'
Tyres	23" x 89" x 12poly filled
Drive system	4 wheel drive

#### POWER

Power source

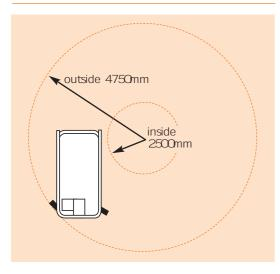
Kubota diesel engine

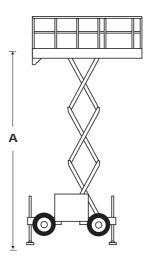
2,360kg

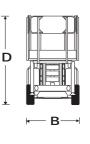
#### WEIGHT

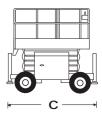
Gross weight

#### TURNING RADIUS









#### STANDARD FEATURES

- Independent articulating rear axles
- 1. 2m roll-out deck extension
- Automatic self levelling stabilisers
- Easy access maintenance modules
- Driveable at full height
- Diesel engine
- 4 wheel drive

#### O PTIO N S

- 24V DC power
- Dual power diesel battery
- Non-marking tyres
- Lanyard attachments
- Concrete formwork deck

# Snorkel

2/26 Redfern Street, Wetherill Park, NSW 2164, Australia www.snorkellifts.com

t +61 1300 900 700

e: sales.au@snorkellifts.com

Specifications subject to change without notice. Photos and diagrams in this brochure are for promotional purposes only. Refer to appropriate Snorkel operators manual for detailed instructions on the proper use and maintenance.

# S2255RT