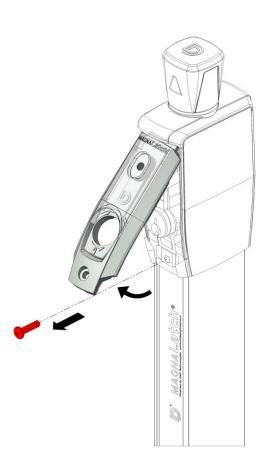




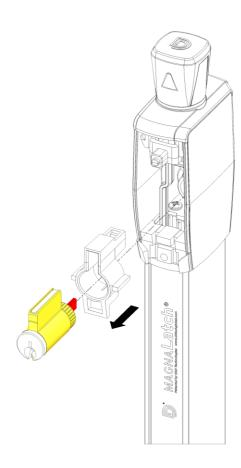
## "Important – MAGNALATCH must be unlocked with no key in Lock cylinder"

## To remove Lock cylinder

1. Remove security screw (Torx T10 Driver) and front cover



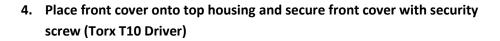
2. Remove lock cylinder and lock chassis

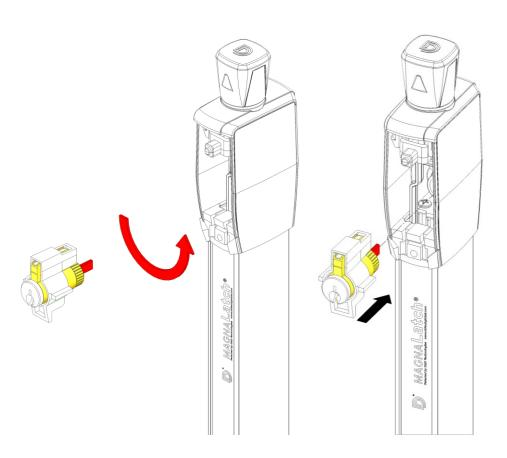


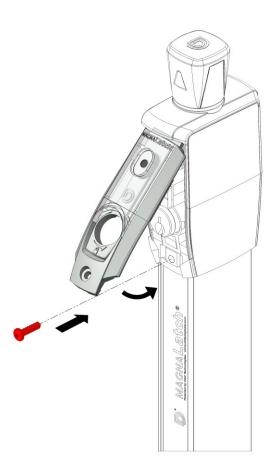


## To re-install lock cylinder

3. Lock tail must be fully turned anti clockwise to the vertical position before inserting into top housing









## **To Test lock function**

5. Insert key and turn counter clockwise until the red lock indicator is shown. Once locked remove key and test the locking function. Then unlock and test the product is unlocked.





